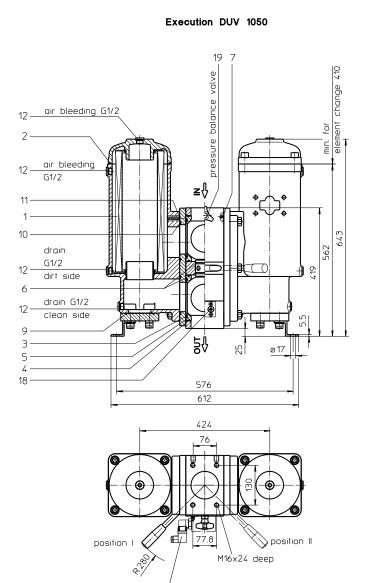
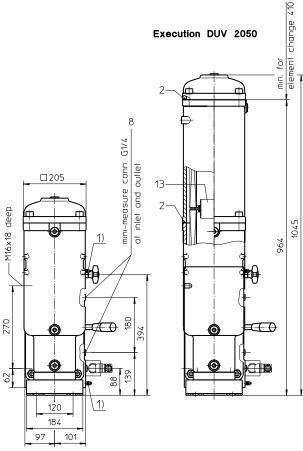
Series DUV 1050-2050 DN100 PN32



M16x24 deep



- 1) Connection for the potential equalization, only for application in the explosive area.
 - Position I: Left filter-side in operation Position II: Right filter-side in operation

Weight DUV1050: approx. 167 kg Weight DUV2050: approx. 207 kg

Dimensions: mm Designs and performance values are subject to change.



14-17

Pressure Filter, change over Series DUV 1050-2050 DN100 PN32

Description:

Pressure filter change over series DUV 1050-2050 have a working pressure up to 32 bar. Pressure peaks can be absorbed with a sufficient safety margin.

A changeover ball valve between the two filter housings makes it possible to switch from the dirty filter side to the clean filter side without interrupting operation. These filters can be installed as suction filters.

The filter element consists of star-shaped, pleated filter material, which is supported on the inside by a perforated core tube and is bonded to the end caps with a highquality adhesive. The flow direction is from outside to inside.

For cleaning the stainless steel mesh element (see special leaflets 21070-4 and 39448-4) or changing the filter element, remove the cover and take out the element. The mesh elements are not guaranteed to maintain 100% performance after cleaning.

For filtration finer than 40 µm, use the disposable elements made of microglass. Filter elements as fine as 5 µm(c) are available; finer filter elements are available upon request.

Eaton filter elements are known for a high intrinsic stability and an excellent filtration capability, a high dirtretaining capacity and a long service life.

Eaton filter can be used for petroleum-based fluids, HW emulsions, water glycols, most synthetic fluids and lubrication fluids. Consult factory for specific fluid applications.

The internal valves are integrated in the filter cover. After reaching the bypass pressure setting, the bypass valve will send unfiltered partial flow around the filter.

Ship classifications available upon request.

Type index:

Complete filter: (ordering example)

		10VG.										
1	2	3	4	5	6	7	8	9	10	11	12	13

1 series:

- DUV = pressure filter, change over with vertical connecting line
- 2 nominal size: 1050, 2050
- 3 filter-material:
- 80G, 40G, 25G stainless steel wire mesh 25VG, 16VG, 10VG, 6VG, 3VG microglass 25API, 10API microglass according to API 10P paper
- 4 filter element collapse rating:
 - $10 = \Delta p \ 10 \ bar$
- 5 filter element design:
- в = both sides open

6 sealing material:

- P = Nitrile (NBR)
- V = Viton (FPM)
- 7 filter element specification:
 - = standard
 - VA = stainless steel
 - IS06 = for HFC application, see sheet-no. 31601
 - IS07 = for oil/amonia mixtures (NH₃), see sheet-no. 31602

8 process connection:

FS = SAE-flange connection 3000 PSI

9 process connection size:

- В = 4" А
 - = 3" (with counter flange BFS.B.E.88,9x3,2....)
- 10 filter housing specification:
 - = standard
 - IS12 = internal parts of change over armature stainless steel, see sheet-no. 41028

11 pressure vessel specification:

- = standard (PED 2014/68/EU)
- IS20 = ASME VIII Div.1 with ASME equivalent material, see sheet-no. 55217 (max. operating pressure 16 bar)

12 internal valve:

- = without
- S = with bypass valve $\Delta p 2,0$ bar
- S1 = with bypass valve Δp 3,5 bar

13 clogging indicator or clogging sensor:

- = without
 - = visual-electric, see sheet-no.1609 AE
 - OP = visual, see sheet-no.1628
 - OE = visual-electric, see sheet-no.1628
 - VS5 = electronic, see sheet-no.1641

To add an indicator/sensor to your filter, use the corresponding indicator data sheet to find the indicator details and add them to the filter assembly model code.

Filter element: (ordering example)

01NR.	1000.	10VG.	10.	Β.	Ρ.	-	
1	2	3	4	5	6	7	

1 series:

01NR = standard-return-line filter element according to DIN 24550, T4

2 nominal size: 1000

3 - 7 see type index complete filter

Accessories:

- gauge port and bleeder connection, see sheet-no. 1650
- drain- and bleeder connection, see sheet-no. 1651
- SAE-counter flanges, see sheet-no. 1652
- shut-off valve, see sheet-no. 1655

Technical data:

operating temperature: -10°C to +100°C mineral oil, other media on request operating medium: max. operating pressure: 32 bar test pressure: 64 bar max. operating pressure with IS20: 16 bar test pressure with IS20: 32 bar process connection: SAE-flange connection 3000 PSI EN-GJS-400-18-LT housing material: switching housing-material: S235JR+N Nitrile (NBR) or Viton (FPM), other materials on request sealing material: installation position: vertical measuring connections: G ¼ drain- and bleeder connections: G ½ volume tank DUV1050: 2x 13,7 l volume tank DUV2050: 2x 23,9 l

Classified under the Pressure Equipment Directive 2014/68/EU for mineral oil (fluid group 2), Article 4, Para. 3. Classified under ATEX Directive 2014/34/EU according to specific application (see questionnaire sheet-no. 34279-4).

Pressure drop flow curves:

Filter calculation/sizing

The pressure drop of the assembly at a given flow rate Q is the sum of the housing Δp and the element Δp and is calculated as follows:

 Δp assembly = Δp housing + Δp element Δp housing = (see $\Delta p = f(Q)$ - characteristics)

$$\Delta p \text{ Element (mbar)} = Q \left(\frac{l}{min}\right) x \frac{MSK}{10} \left(\frac{mbar}{l/min}\right) x v \left(\frac{mm^2}{s}\right) x \frac{p}{0.876} \left(\frac{kg}{dm^3}\right)$$

For ease of calculation our Filter Selection tool is available online at www.eaton.com/hydraulic-filter-evaluation

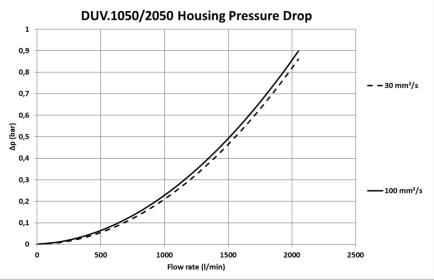
Material gradient coefficients (MSK) for filter elements

The material gradient coefficients in mbar/(l/min) apply to mineral oil (HLP) with a density of 0,876 kg/dm³ and a kinematic viscosity of 30 mm²/s (139 SUS). The pressure drop changes proportionally to the change in kinematic viscosity and density.

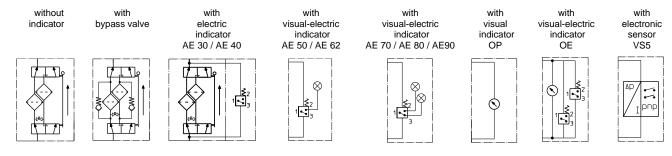
DUV	VG					G			Р	API	
	3VG	6VG	10VG	16VG	25VG	25G	40G	80G	10P	10API	25API
1050	0,197	0,137	0,087	0,076	0,052	0,0050	0,0046	0,0032	0,042	0,044	0,020
2050	0,098	0,068	0,044	0,038	0,026	0,0025	0,0023	0,0016	0,021	0,022	0,010

<u>∆p = f(Q) – characteristics according to ISO 3968</u>

The pressure drop characteristics apply to mineral oil (HLP) with a density of 0,876 kg/dm³. The pressure drop changes proportionally to the density.



Symbols:



Spare parts:

item qty.		designation	dimensi	article-no.			
			DUV 1050	DUV 2050			
1	2	filte relement (DUV 1050)	01NR.100	0			
	4	filter element (DUV 2050)	01NR.100	0			
2	2	O-ring (DUV 1050)	185 x 4	4	305593 (NBR)	306309 (FPM)	
	4	O-ring (DUV 2050)	185 x 4	4	305593 (NBR)	306309 (FPM)	
3	4	O-ring	114 x 6	6	314419 (NBR)	316531 (FPM)	
4	4	O-ring	140 x 4	4	305145 (NBR)	305201 (FPM)	
5	4	gasket	DN100)	320	0483	
6	2	O-ring	54 x 3	5	304657 (NBR)	304720 (FPM)	
7	4	O-ring	8 x 2		310004 (NBR)	316530 (FPM)	
8	2	screw plug	G ¼		305003		
9	2	O-ring	85 x 3,	85 x 3,5		317033 (FPM)	
10	4	O-ring	115 x 5		306640 (NBR)	310287 (FPM)	
11	4	O-ring	8 x 2		310004 (NBR)	316530 (FPM)	
12	8	screw plug (DUV 1050)	G ½		304678		
	10	screw plug (DUV 2050)	G 1⁄2	G ½		1678	
13	2	connecting pipe (DUV 2050)		Ø 90	313	233	
14	1	clogging indicator, visual	OP		siehe Bla	tt-Nr. 1628	
15	1	clogging indicator, visual-electric	OE		siehe Blatt-Nr. 1628		
16	1	clogging indicator, visual-electric	AE		siehe Blatt-Nr. 1609		
17	1	clogging indicator, electronic	VS5	VS5		tt-Nr. 1641	
18	2	screw plug	G ¼		305003		
19	1	screw plug	DN10		305000		

item 18 execution only without clogging indicator or clogging sensor

Test methods:

Filter elements are tested according to the following ISO standards:

- ISO 2941 Verification of collapse/burst resistance
- ISO 2942 Verification of fabrication integrity
- ISO 2943 Verification of material compatibility with fluids
- ISO 3723 Method for end load test
- ISO 3724 Verification of flow fatigue characteristics
- ISO 3968 Evaluation of pressure drop versus flow characteristics
- ISO 16889 Multi-pass method for evaluating filtration performance

North America

44 Apple Street Tinton Falls, NJ 07724 Toll Free: 800 656-3344 (North America only) Tel: +1 732 212-4700

Europe/Africa/Middle East Auf der Heide 2

Auf der Heide 2 53947 Nettersheim, Germany Tel: +49 2486 809-0

Friedensstraße 41 68804 Altlußheim, Germany Tel: +49 6205 2094-0

An den Nahewiesen 24 55450 Langenlonsheim, Germany Tel: +49 6704 204-0 Greater China No. 7, Lane 280, Linhong Road Changning District, 200335 Shanghai, P.R. China Tel: +86 21 5200-0099

Asia-Pacific

100G Pasir Panjang Road #07-08 Interlocal Centre Singapore 118523 Tel: +65 6825-1668

For more information, please email us at *filtration*@eaton.com or visit www.eaton.com/filtration

© 2021 Eaton. All rights reserved. All trademarks and registered trademarks are the property of their respective owners. All information and recommendations appearing in this brochure concerning the use of products described herein are based on tests believed to be reliable. However, it is the user's responsibility to determine the suitability for his own use of such products. Since the actual use by others is beyond our control, no guarantee, expressed or implied, is made by Eaton as to the effects of such use or the results to be obtained. Eaton assumes no liability arising out of the use by others of such products. Nor is the information herein to be construed as absolutely complete, since additional information may be necessary or desirable when particular or exceptional conditions or circumstances exist or because of applicable laws or government regulations.

